

#### **Technical data sheet**

## RobustLine rotary actuator for rotary valves and butterfly valves

- Nominal torque 20 Nm
- Nominal voltage AC 230 V
- Control Open-close, 3-point
- Optimum protection against corrosion and chemical influences, UV radiation, damp and condensation



#### **Technical data**

Electrical data	Nominal voltage	AC 230 V
	Nominal voltage frequency	50/60 Hz
	Nominal voltage range	AC 85265 V
	Power consumption in operation	3 W
	Power consumption in rest position	0.6 W
	Power consumption for wire sizing	7 VA
	Connection supply / control	Cable 1 m, 3 x 0.75 mm <sup>2</sup> (halogen-free)
	Parallel operation	Yes (note the performance data)
Functional data	Torque motor	Min. 20 Nm
	Manual override	Gear disengagement with push-button, can be locked
	Running time motor	90 s / 90°
	Sound power level motor max.	45 dB(A)
	Position indication	Mechanically, pluggable
Safety	Protection class IEC/EN	II Protective insulated
	Protection class UL	II Protective insulated
	Degree of protection IEC/EN	IP66 + IP67
	Degree of protection NEMA/UL	NEMA 4, UL Enclosure Type 4
	EMC	CE according to 2004/108/EC
	Low voltage directive	CE according to 2006/95/EC
	Certification IEC/EN	IEC/EN 60730-1 and IEC/EN 60730-2-14
	Certification UL	cULus according to UL 60730-1A, UL 60730-2- 14 and CAN/CSA E60730-1:02
	Mode of operation	Type 1
	Rated impulse voltage supply / control	2.5 kV
	Control pollution degree	4
	Ambient temperature	-3050°C
	Ambient temperature note	-4050°C for actuator with integrated heating
	Non-operating temperature	-4080°C
	Ambient humidity	100% r.h.
	Maintenance	Maintenance-free
Mechanical data	Connection flange	F05
Weight	Weight approx.	2.0 kg

#### Safety notes



- This device has been designed for use in stationary heating, ventilation and air conditioning systems and is not allowed to be used outside the specified field of application, especially in aircraft or in any other airborne means of transport.
- Caution: Power supply voltage!
- Only authorised specialists may carry out installation. All applicable legal or institutional installation regulations must be complied during installation.
- Junction boxes must at least correspond with enclosure IP degree of protection!
- The switch for changing the direction of rotation may only be operated by authorised specialists. The direction of rotation must not in particular be reversed in a frost protection circuit.



	<u></u>			
Safety notes				
	<ul> <li>The cover of the protective housing may be opened for adjustment and servicing. When it is closed afterwards, the housing must seal tight (see installation instructions).</li> <li>The device on the inside may only be opened in the manufacturer's factory. It does not contain any parts that can be replaced or repaired by the user.</li> <li>The cables must not be removed from the device installed in the interior.</li> <li>The device contains electrical and electronic components and is not allowed to be disposed of as household refuse. All locally valid regulations and requirements mus be observed.</li> <li>The information on chemical resistance refers to laboratory tests with raw materials and finished products and to trials in the field in the areas of application indicated.</li> <li>The materials used may be subjected to external influences (temperature, pressure constructional fixture, effect of chemical substances, etc.), which cannot be simulated in laboratory tests or field trials.</li> <li>The information regarding areas of application and resistance can therefore only serve as a guideline. In case of doubt, we definitely recommend that you carry out a test. This information does not imply any legal entitlement. Belimo will not be held liable and will provide no warranty. The chemical or mechanical resistance of the materials used is not alone sufficient for judging the suitability of a product. Regulations pertaining to combustible liquids such as solvents etc. must be taken into account with special reference to explosion protection.</li> </ul>			
Product features				
Fields of application	The actuator is particularly suited for use in difficult conditions, e.g. in the field of: - Wood drying - Animal breeding - Food processing - Agricultural - Swimming baths / bathrooms - Rooftop ventilation plant rooms - General outdoor applications - Low temperatures (the separately obtainable actuator with integrated factory-installed heating is suitable for utilisation down to -40 °C) - Changing atmosphere / frequent and severe temperature fluctuations (recommendation: use the actuator with integrated factory-installed heating which can be ordered separately to prevent internal condensation)			
Resistances	Noxious gas test EN 60068-2-60 (Fraunhofer Institut ICT / DE) Salt fog spray test EN 60068-2-52 (Fraunhofer Institut ICT / DE) Ammoniac test DIN 50916-2 (Fraunhofer Institut ICT / DE)			

Resistances	Noxious gas test EN 60068-2-60 (Fraunhofer Institut ICT / DE) Salt fog spray test EN 60068-2-52 (Fraunhofer Institut ICT / DE) Ammoniac test DIN 50916-2 (Fraunhofer Institut ICT / DE) Climate test IEC60068-2-30 (Trikon Solutions AG / CH) Disinfectant (animals) (Trikon Solutions AG / CH) UV Test (Solar radiation at ground level) EN 60068-2-5, EN 60068-2-63 (Quinel / Zug CH)
Used materials	Actuator housing polypropylene (PP) Cable glands / hollow shaft polyamide (PA) Connecting cable FRNC Clamp / screws in general Steel 1.4404 Seals EPDM Form fit insert aluminium anodised
Tappet shaft	The form fit adapter ZPV-14 is included in the scope of delivery.
Direct mounting	Simple direct mounting on the rotary valve or butterfly valve with mounting flange. The mounting orientation in relation to the fitting can be selected in 90° steps.
Manual override	Manual override with push-button possible (the gear is disengaged for as long as the button is pressed or remains locked). The housing cover must be removed for manual override.
High functional reliability	The actuator is overload protected, requires no limit switches and automatically stops when the end stop is reached.
Adjustable angle of rotation	Adjustable angle of rotation with mechanical end stops. Standard setting 0 $\dots$ 90°. The housing cover must be removed to set the angle of rotation.

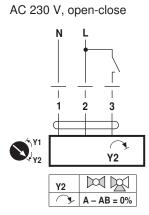


Combination valve/actuator	<ul> <li>For valves with the following mechanical specifications in accordance with ISO 521 F05:</li> <li>Square stem head SW = 14 mm for form fit coupling of the rotary actuator.</li> <li>Hole circle d = 50 mm</li> </ul>				
Accessories					
	Description	Туре			
Electrical accessories	Auxiliary switch, add-on, 1 x SPDT	S1A			
	Auxiliary switch, add-on, 2 x SPDT	S2A			
	Feedback potentiometer 140 Ohm, add-on	P140A			
	Feedback potentiometer 200 Ohm, add-on	P200A			
	Feedback potentiometer 500 Ohm, add-on	P500A			
	Feedback potentiometer 1 kOhm, add-on	P1000A			
	Feedback potentiometer 2.8 kOhm, add-on	P2800A			
	Feedback potentiometer 5 kOhm, add-on	P5000A			

#### Electrical installation

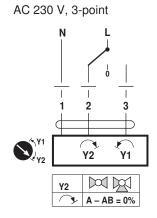
Notes	<ul> <li>Caution: Power supply voltage!</li> <li>Parallel connection of other actuators possible. Observe the performance data.</li> <li>Direction of rotation switch is covered. Factory setting: Direction of rotation Y2.</li> </ul>
-------	---

#### Wiring diagrams



# **Cable colours:** 1 = blue

2 = brown 3 = white



Cable colours:

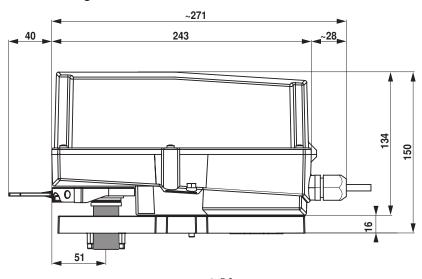
- 1 = blue 2 = brown
- 3 =white

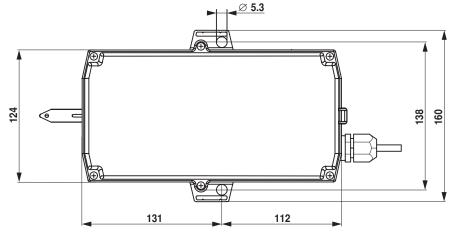
www.belimo.eu



## **Dimensions** [mm]

#### **Dimensional drawings**





## **Further documentation**

- Overview Valve-actuator combinations
- Data sheets for rotary valves and butterfly valves
  Installation instructions for actuators and/or rotary valves and butterfly valves
- · General notes for project planning