

## **Technical data sheet**

#### Rotary actuator for butterfly valves

- Nominal torque 90 Nm (not constant)
- Nominal voltage AC 230 V
- Control Open-close
- · Running time motor 35 s



## **Technical data**

Electrical data	Nominal voltage	AC 230 V	
	Nominal voltage frequency	50/60 Hz	
	Nominal voltage range	AC 85265 V	
	Power consumption in operation	6 W	
	Power consumption in rest position	2 W	
	Power consumption for wire sizing	11 VA	
	Connection supply / control	Cable 1 m, 3 x 0.75 mm <sup>2</sup>	
	Parallel operation	No	
Functional data	Torque motor	Max. 90 Nm (not constant)	
	Manual override	with push-button, can be locked	
	Running time motor	35 s / 90°	
	Sound power level motor	60 dB(A)	
	Position indication	Mechanically (integrated)	
Safety	Protection class IEC/EN	II reinforced insulation	
	Degree of protection IEC/EN	IP54	
	EMC	CE according to 2014/30/EU	
	Low voltage directive	CE according to 2014/35/EU	
	Certification IEC/EN	IEC/EN 60730-1 and IEC/EN 60730-2-14	
	Mode of operation	Type 1	
	Rated impulse voltage supply / control	2.5 kV	
	Control pollution degree	3	
	Ambient temperature	-3050°C	
	Non-operating temperature	-4080°C	
	Ambient humidity	95% r.h., non-condensing	
	Maintenance	Maintenance-free	
Mechanical data	Connection flange	F05	
Weight	Weight	4.1 kg	

#### Safety notes



• This device has been designed for use in stationary heating, ventilation and air conditioning systems and must not be used outside the specified field of application, especially in aircraft or in any other airborne means of transport.

- Outdoor application: only possible in case that no (sea)water, snow, ice, insolation
  or aggressive gases interfere directly with the actuator and that is ensured that the
  ambient conditions remain at any time within the thresholds according to the data
  sheet.
- · Caution: Power supply voltage!
- Only authorised specialists may carry out installation. All applicable legal or institutional installation regulations must be complied during installation.
- The switch for changing the direction of rotation may not be adjusted.
- The angle of rotation is not permitted to be subjected to mechanical limitation. It is forbidden to alter the mechanical end stops.
- The device may only be opened at the manufacturer's site. It does not contain any parts that can be replaced or repaired by the user.
- Cables must not be removed from the device.

• 1	- 1	C2		<b>n</b>	
	121		<b>6</b> 1		
_		<u> </u>		0.0	-



Safety notes	
	<ul> <li>The device contains electrical and electronic components and must not be disposed of as household refuse. All locally valid regulations and requirements must be observed.</li> <li>Because of its non-constant torque, the actuator is neither suitable nor released for motorisation with valves from other manufacturers. No legal entitlement can be claimed, even after extensive testing. Belimo will not be held liable and will provide no warranty.</li> </ul>
Product features	
Simple direct mounting	Simple direct mounting on the butterfly valve. The mounting orientation in relation to the butterfly valve can be selected in 90° (angle) increments.
Manual override	Manual override with push-button possible (the gear is disengaged for as long as the button is pressed or remains locked).
High functional reliability	The actuator is overload protected, requires no limit switches and automatically stops when the end stop is reached.
Combination valve/actuator	For valves with the following mechanical specifications in accordance with ISO 5211 F05: - Square stem head SW = 14 mm for form-fit coupling of the rotary actuator. - Hole circle d = 50 mm
Torque not constant	Due to the non linear torque characteristic the actuator can only be used for butterfly valves and not for other armatures.
	0 └─ <del>─────────────</del> [°] 90

# Accessories

	Description	Туре
Electrical accessories	Auxiliary switch, add-on, 1 x SPDT	S1A
	Auxiliary switch, add-on, 2 x SPDT	S2A
	Feedback potentiometer 140 Ohm, add-on	P140A
	Feedback potentiometer 200 Ohm, add-on	P200A
	Feedback potentiometer 500 Ohm, add-on	P500A
	Feedback potentiometer 1 kOhm, add-on	P1000A
	Feedback potentiometer 2.8 kOhm, add-on	P2800A
	Feedback potentiometer 5 kOhm, add-on	P5000A
	Feedback potentiometer 10 kOhm, add-on	P10000A
Electrical installation		
Notes	Caution: Power supply voltage!	

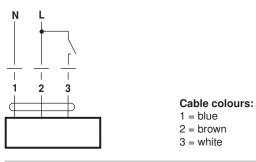
 $\bar{\mathbb{V}}$ 



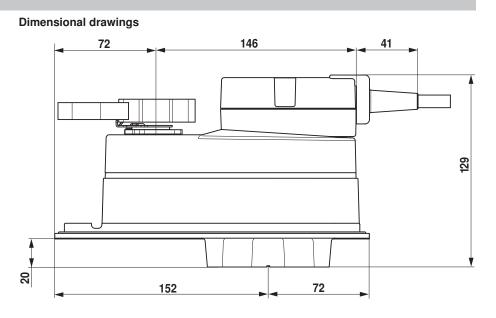
# **Electrical installation**

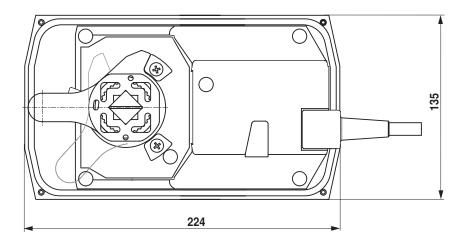
### Wiring diagrams

AC 230 V, open-close



### **Dimensions** [mm]





### **Further documentation**

- Overview Valve-actuator combinations
- Data sheets for butterfly valves
- · Installation instructions for actuators and/or butterfly valves
- · General notes for project planning